
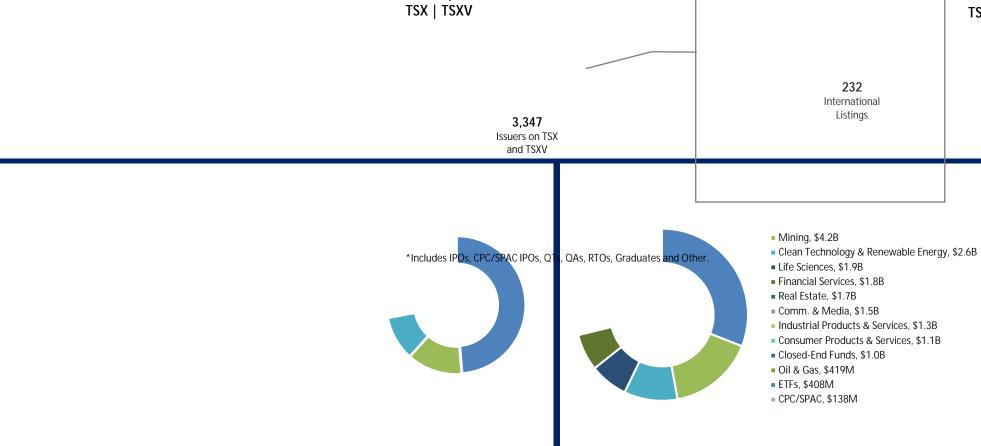
# THE MARKET CONTRACTOR OF THE MARKET CONTRACTOR OT THE MARKET CONTRACTOR OF THE MARKET CONTRACTOR

TORONTO STOCK EXCHANGE AND TSX VENTURE EXCHANGE

## REPORT

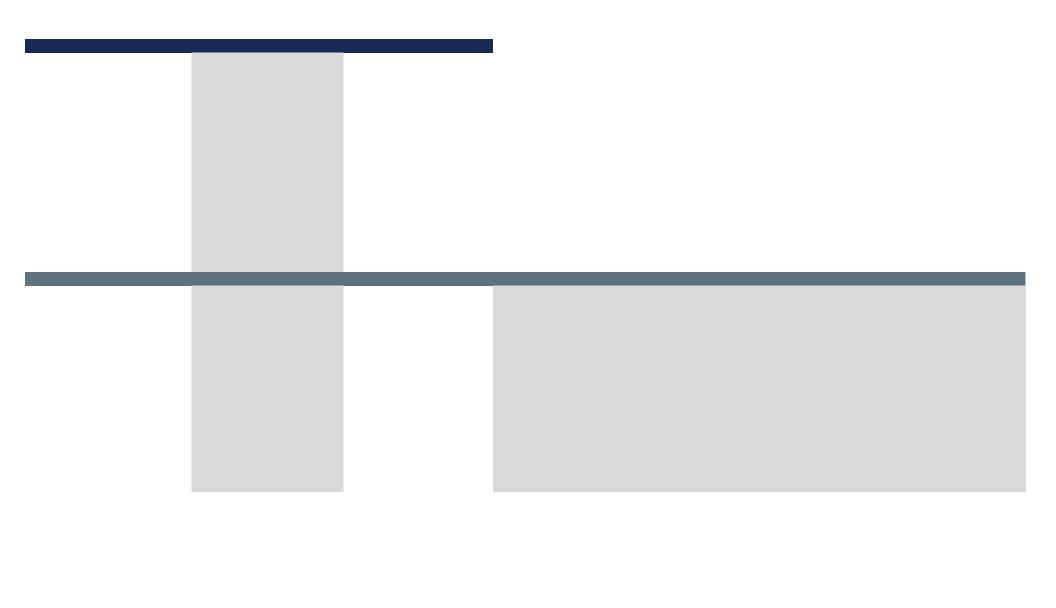
**APRIL 2021** 





#### What's Going on Generally (YTD/as at April 30, 2021)

	TSX Venture Exchange	TSXV Last Year	% Change	Toronto Stock Exchange	TSX Last Year	% Change	TSXV and TSX	TSXV and TSX Last Year	% Change )
Number of Issuers	1,656	1,646	1%	1,691	1,599	6%	3,347	3,245	3%
Market Capitalization (C\$ Billions)	94.9	38.6	146%	3,773.3	2,798.1	35%	3,868.2	2,836.7	36%
Going Public Activity/New Listings	68	25	172%	90	55	64%	158	80	98%



#### What's Financed on TSX and TSX Venture Exchange by Sector (YTD April 2021)

Sector	IPO	PO	PP	Total	IPO	PO*	PP	Total	IPO	PO	PP	Total
Clean Technology & Renewable Energy	1.8	159.0	78.1	239.0	200.1	2,026.0	175.1	2,401.2	201.9	2,185.0	253.2	2,640.1
Closed-End Funds					429.6	614.4	-	1,044.0	429.6	614.4	-	1,044.0
Comm. & Media	-	11.5	-	11.5	170.1	1,300.5	14.71	1,485.3	170.1	1,312.0	14.7	1,496.8
Consumer Products & Services	-	30.9	103.3	134.2	55.0	94.5	814.0	963.5	55.0	125.4	917.3	1,097.7
CPC/SPAC	8.6	-	2.1	10.7	126.9	-	-	126.9	135.5	-	2.1	137.5
ETFs					187.6	220.0	-	407.6	187.6	220.0	-	407.6
Financial Services	-	20.1	15.2	35.3	-	1,705.7	68.9	1,774.5	-	1,725.8	84.0	1,809.8
Industrial Products & Services	-	58.0	10.1	68.1	110.0	550.6	524.2	1,184.8	110.0	608.6	534.3	1,252.8
Life Sciences	37.1	335.7	76.7	449.4	656.4	529.3	249.9	1,435.5	693.4	864.9	326.6	1,885.0
Mining	44.9	461.4	1,833.9	2,340.3	-	1,337.7	552.9	1,890.6	44.9	1,799.1	2,386.8	4,230.9
Oil & Gas	-	83.9	135.2	219.0	-	200.4	-	200.4	-	284.3	135.2	419.5
Real Estate	32.4	9.6	148.6	190.6	-	963.3	560.5	1,523.8	32.4	972.8	709.1	1,714.3
Technology	-	373.6	407.6	781.2	2,203.6	4,349.9	803.2	7,356.7	2,203.6	4,723.5	1,210.9	8,137.9
Utilities & Pipelines	-	-	-	-	-	-	-	-	-	-	-	-
TOTAL	124.8	1,543.6	2,810.8	4,479.3	4,139.2	13,892.2	3,763.4	21,794.8	4,264.0	15,435.8	6,574.2	26,274.1

#### What's Happening by Sector (YTD April 2021)

	TSXV	TSX	TSXV and TSX
Clean Technology & Renewable			
Number of Issuers	50	35	85
Market Capitalization (C\$)	4,390,321,325	81,109,082,294	85,499,403,619
New Listings	3	5	8
Equity Capital Raised (C\$)	238,952,217	2,401,179,377	2,640,131,594
Number of Financings	24	9	33
Volume Traded	1,878,433,327	1,369,281,242	870,351
Value Traded (C\$)	1,621,034,587	28,073,949,138	29,694,983,725
# of Trades	1,011,590	5,732,770	6,744,360
Life Sciences			
Number of Issuers	96	63	159
Market Capitalization (C\$)	6,033,453,113	55,859,877,323	61,893,330,436
New Listings	8	6	14

	TSXV	TSX	TSXV and TSX
Mining			
Number of Issuers	962	202	1,164
Market Capitalization (C\$)	46,328,282,630	484,096,399,466	530,424,682,095
New Listings	29	6	35
Equity Capital Raised (C\$)	2,340,292,164	1,890,582,172	4,230,874,336
Number of Financings	520	66	586
Volume Traded	14,893,785,835	9,800,284,504	24,694,070,339
Value Traded (C\$)	7,088,525,635	92,859,444,204	99,947,969,838
# of Trades	4,235,689	21,411,079	25,646,768
Oil and Gas			
Number of Issuers	85	57	142
Market Capitalization (C\$)	4,949,242,208	185,129,416,484	190,078,658,691
New Listings	-	Oil	450.60024Tm-0.00

### For more information:

#### **CHERYL MASCARENHAS**

Manager, Market Intelligence

T 1416 947-4774

#### **JULIAN RUSSO**

Analyst, Market Intelligence

T 1 416 947-4225

LI . ING . A I . IC



ECEI/ E、HE MON. HL M G EPO 、IN O, INBO

**SUBSCRIBE** 



The document and the information contained therein are provided "as is" for information purposes only and are not intended to provide investment, financial or other advice, and should not be relied on for any trading, business, financial or other purposes. The information provided is not an invitation to purchase securities listed on Toronto Stock Exchange and/or TSX Venture Exchange. TMX Group Limited and its affiliated companies (collectively, "TMX") do not endorse or recommend any securities referenced in this document. Neither TMX Group Limited, nor any of its affiliated companies or entities, guarantees the completeness of the information contained in this document and we are not responsible for any errors or omissions in, or your use of, or reliance on, the information.

© 2021 TSX Inc. All rights reserved. Do not sell, reproduce or modify this document without TSX Inc.'s prior written consent. The Future is Yours to See., TMX, the TMX design, TMX Group, Toronto Stock Exchange, TSX, TSX Venture Exchange, TSXV and Voir le futur. Réaliser l'avenir, are trademarks of TSX Inc.